



## **AB-URN**

This single stall urinette is perfect for temporary applications such as site sheds or mobile ablution amenities. The design makes installation simple, and it also features a top entry inlet.

## **FEATURES & BENEFITS:**

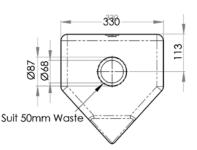
- Pre-drilled fixing holes
- Constructed from 1.2mm 304 grade stainless steel
- 50mm outlet
- Complete with top entry spreader and domed grate
- Cross breaks to outlet
- 3 star WELS approved

In stock and available for immediate delivery

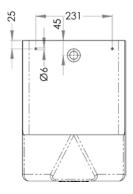




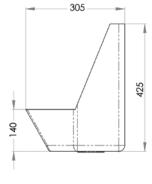
# Top



## Front



# Side



Optional Top Inlet Accessories Kit M-URACCKIT

Includes pull chain cistern, sparge adaptor, flush pipe and nut and washer



Suggested mounting height from floor level to front rim:

Adults - 610mm Children - 510mm



Details accurate at time of print. Whilst all care has been taken in compiling this information, designs & dimensions shown are indicative only and should not be relied upon without prior approval.